







## TIME FOR REVISION

#### Matilde Gagliano

At the beginning of a new school year, one of the first things we need to do is to check how much the children remember of what they learnt in the previous years. If the teacher is in a new school or is teaching English for the first time – as many of us are, as a consequence of the recent turmoil in the Italian Primary school and the reduction of the number of specialised English teachers – they will also need to ascertain the general level of language skills and knowledge of the group. Thus Entry Tests and revision are the key words of our September activities. What follows is a series of worksheets that can be adapted and photocopied to be used in levels 2, 3, 4 and 5 to assess each student's language skills.

Written tests alone of course are never enough. All sorts of oral activities – including language games and craft tasks - will be a necessary addition to redirect the children into a back-to-school frame of mind and to reintroduce a playful and enjoyable English learning environment.

Matilde Gagliano is a Primary school teacher and has been teaching young learners in Messina since 2001. She is currently involved in the organisation of teacher training courses with the local Tesol group.

#### YEAR 2

1. Match.

9	ten
3	two

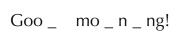
5 four

10 nine

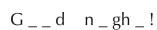
1 eight three 4

8 one

2 five 2. Complete the words.

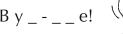


H \_ I \_ o!




B y \_ - \_ \_ e!

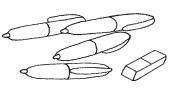


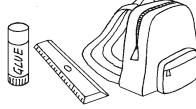












The schoolbag is pink and purple. The pens are blue and red. The ruler is yellow. The rubber is white and grey. The sharpener is green. The pencils are brown. The glue is blue.

4. Match.

**OPEN** SIT **CLOSE STAND OPEN GOTO** 

YOUR DESK THE WINDOW UP **DOWN** YOUR BOOKS THE DOOR





# Primary Eimes



#### 5. Read, draw and colour.

Two red rectangles.





Four pink circles.

Three purple triangles.

Five black squares.

#### 6. Count, colour and write.



Three black balls.







### 7. Write.



I've got a parrot.




I've got a bird.




I've got a cat.



I've got a dog.



I've got three parrots.



### YEAR 3

## 1. Complete.

eleven \_\_\_\_\_thirteen

eighteen \_\_\_\_\_\_ sixteen

twelve \_\_\_\_\_ fourteen

fifteen \_\_\_\_\_ seventeen

twenty \_\_\_\_\_ eighteen

nineteen \_\_\_\_\_ seventeen

## 2. Calculate and complete.

fourteen + one =  $\frac{\text{fifteen}}{\text{fifteen}}$ 

eighteen – five = \_\_\_\_\_


\_\_\_\_ ÷ two = ten

six x three





### 3. Read and complete.



**Jim:** Have you got a videogame, Susan?

Susan: Yes, I have. I've got two purple videogames and I've got two orange kites and a yellow skipping

rope. Have you got a skipping rope?

**Jim:** No, I haven't. I've got two white planes, four red cars and a green skateboard. I've got a blue bicycle and a black helmet too. Have you got a bicycle?

Susan: Yes, I have. I've got a pink bicycle and I've got a pink helmet too.

#### 5. Read again and write YES or NO.

	PLANE	CAR	SKATEBOARD	BICYCLE	HELMET	KITE	SKIPPING ROPE
Jim	YES						
Susan	NO						

#### 6. Write IN, ON or UNDER.

**1.** The carrot is \_\_\_\_\_ the table.


2. The pears are \_\_\_\_\_ the chair.

**3.** The bananas are \_\_\_\_\_ the table.

**4.** The apple is \_\_\_\_\_ the chair.

**5.** The peppers are \_\_\_\_\_ the basket.

**6.** The orange is \_\_\_\_\_ the table.



# Primary Eimes



#### YEAR 4

1. Circle the odd-one-out.

a. bed wardrobe (book)

**b.** bedroom kitchen sofa

**c.** chair bed living room

**d.** chair under in

**e.** fridge sofa bedroom 2. Match the opposites.

**SMALL TALL** 

**WEAK FAT** 

**HAPPY** BIG

**STRONG THIN** 

**SHORT** YOUNG

**OLD SHORT** 

LONG SAD

#### 3. Read and draw.

There is a jumper on the bed.


There is a T-shirt under the table.

There are three dresses in the wardrobe.

There are four shoes under the chair.

There is a pair of trousers under the bed.

There is a skirt on the chair.



#### 4. Write the questions next to the answers.

How are you? - Can you spell it, please? - Where do you live? - Hi, what's your name? - What's your favourite season? - How old are you? - What month is it? - What's your surname?

Ι.	•	Hello, I'm David.
)		My surname is Lawrence

My surname is Lawrence.

L-a-w-r-e-n-c-e.

I'm fine, thank you.

I'm nine years old.

I live in London.

It's July.

My favourite season is summer.



5. Read, write the names and answer the questions.





Hello! I'm Tony. I'm seven years old. This is my family. My grandmother's name is Jenny. She likes cooking and we love her cakes. My grandfather's name is Teddy. He works on a farm. My mum's name is Lucy. She likes plants and flowers. My dad's name is Tom. He likes Science. I've got a sister and a brother. Karen is five. She has got long brown hair. John is eleven. He is tall and thin.

- 1. Who is Jenny? She's Tony's grandmother.
- 2. Who is Teddy? He's Tony's \_\_\_\_\_.
- 3. Who is Lucy? She's
- **4.** Who is Tom? \_\_\_\_\_\_.
- **5.** Who is Karen? \_\_\_\_\_\_.
- **6.** Who is John? \_\_\_\_\_

#### YEAR 5

- 1. Circle the odd-one-out.
- Wednesday Saturday spring Friday
- morning school afternoon evening
- listen to music go to school pink sweater read a book
- four o'clock half past three a quarter to seven eighty-five
- he in under on
- summer Sunday autumn winter
- black tracksuit scarf shorts
- 2. Look at the pictures, read and write A or B.










3. Look at the drawings and write sentences.



4. Match.

RIDE A BOOK

EAT TV

PLAY TO THE BEACH

WATCH A JUMPER DO MY BIKE

READ A SANDWICH

DRINK ENGLISH

SPEAK WITH MY FRIENDS
GO MY HOMEWORK

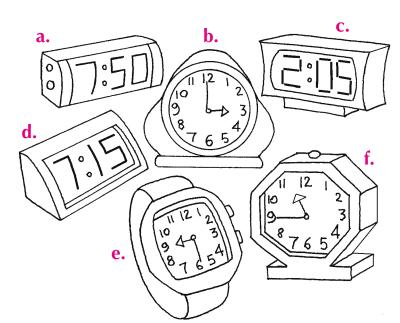
PUT ON ORANGE JUICE

5. Unscramble and write the days of the week.

driFya – sduTyea – yurdaSta – nasWeddye ayModn – harsuTyd – auyndS

Sunday							
•••••							

- 6. Match.
- 1. It's three o'clock. b
- 2. It's half past nine.
- It's a quarter to twelve.
   It's a quarter past seven.
- **5.** It's ten to eight.
- **6.** It's five past two. ......

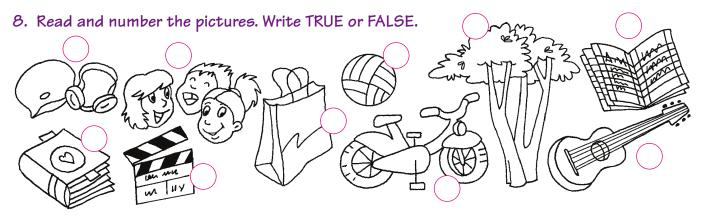






7. Find the clothes and write the words next to the pictures.

D R E S S A S K I R T T J O O H S H S T E R A C F E O U O Z Z O O S A H D R P E A C A U W F A X T M S H O E S E M T Y S C A R F P E A C A M O V E V Y W R T S H I R T G I H M S E T R A C K S U I T P R A T R A I N E R S Q							 	1/			
A C F E O U O Z Z O O S A H D R P E A C A U W F A X T M S H O E S E M T Y S C A R F P E A C A M O V E V Y W R T S H I R T G I H M S E T R A C K S U I T P		D	R	E	S	S		K	I T	R	T
S A H D R P E A C A U W F A X T M S H O E S E M T Y S C A R F P E A C A M O V E V Y W R T S H I R T G I H M S E T R A C K S U I T P		I 	J								
W F A X T M S H O E S E M T Y S C A R F P E A C A M O V E V Y W R T S H I R T G I H M S E T R A C K S U I T P											
E M T Y S C A R F P E A C A M O V E V Y W R T S H I R T G I H M S E T R A C K S U I T P									_		
A C A M O V E V Y W R T S H I R T G I H M S E T R A C K S U I T P											
T S H I R T G I H M S E T R A C K S U I T P											
E T R A C K S U I T P					Ι.	_		ľ			
					А			U	1	T	
									R	S	
		~		_							
	(	Q		2							
	(	/p	15	1							
	`			٦,	$\mathcal{L}$						
			1	$\widetilde{\nearrow}$	_		 				
		•	$\langle \rangle$	· y							

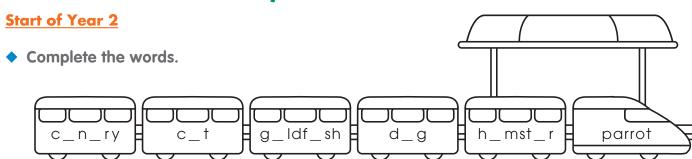


My favourite days are Tuesdays and Fridays because I go to the swimming pool (1) at 5:30. On Mondays and Wednesdays I play the guitar (2). The lesson starts at 5:00. On Thursdays I play volleyball (3) at 6:15. Every day I do my homework (4) in the afternoon, and I read a book (5) in the evening. On Saturdays I go shopping (6) in the morning and I go to the cinema (7) in the evening. On Sundays I play with my friends (8) in the afternoon. I go to the park (9) and I ride my bike (10). I love the weekend!

a.	She goes to the swimming pool on Tuesdays and Fridays.	true
b.	She plays volleyball on Mondays at 6:15.	
c.	She plays with her friends on Sundays.	
d.	She does her homework in the morning.	
e.	She plays the guitar at 5:30.	




## **Vocabulary revision activities**



### Start of Year 3

**Teacher's Notes:** The vocabulary train can be used for any class. For older children just give them the word in the first carriage and then they can fill up the carriages with related words. You can also put the children in groups and ask them to draw more trains. You can then put a picture of a big train station on your classroom wall and the children can stick on their trains.





**Teacher's Notes:** The bunch of balloons activity can be used for classes 3/4/5. You have to set the children a time limit (2 minutes for example) and get them to write down as many words as they can remember from a category (clothes for example) on the balloons. To adapt it for use with year 2 you could write the words from that lexical set mixed with some other random words and get the children to copy the right ones onto the balloons.



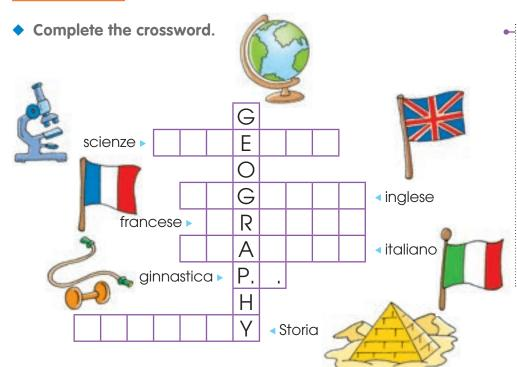






# Vocabulary revision activities


#### Start of Year 4



Teacher's Notes: If some children can remember the words that go in the crossword but aren't sure of the spelling, ask if anyone in the class knows how to spell it. If not, help them out but make sure they're using the phrase How do you spell...? As an extension activity children can create their own crosswords that they can then swap with a partner to complete. Monitor carefully to check the spellings and the number of letters in the crossword.

#### **Start of Year 5**

Write.



Teacher's Notes: The children have to look at the picture on their game card and write the corresponding word. They can use them to play 'snap' in pairs with the only rule being that they have to shout out the word (i.e. flute) in English. You can make more game cards and build up a class set. As well as playing snap with them you can use the cards as flashcards too.







## **Grammar revision activities**

#### Start of Year 2

Match.



- a. What's your name?
- b. What colour is it?
- c. What is it?
- d. What's in your bag?
- e. How old are you?
- f. Happy Birthday!

1.	It's red.
2.	A pencil.
3.	Thank you.
4.	I'm seven.
5.	My name's Emily.

6. It's a triangle.

Teacher's Notes: This may be best done as a listening activity with you reading out the questions/sentences to the class and eliciting the right response. The children can match them up later.

#### Start of Year 3

Cut out and match.

Teacher's Notes: The children can cut out all the jigsaw puzzle pieces and then stick them in their books.

like pears?

Have you

Do you

I'm wearing

oranges and bananas.

It's under

a red jumper.

the desk.

got a dog?

Can you

1 like

spell that, please?







## **Grammar revision activities**

#### Start of Year 4

Colour the right words.

Hi Lucy!

Hi / Goodbye Jane.

Those / This is my cousin.

What's his / her name?

Her name is / are Sophie. She like / likes football.

Hi! My name's Annabel.

Great! I love / loves football, too. Let's play together soon.



**Teacher's Notes:** The children have to colour the right word in italics. They can then practise the dialogue with a partner.

#### **Start of Year 5**

◆ Put the sentences in the right order to make a conversation. Number.

Teacher's Notes: Once the children have got the conversation in the right order they can role play the situation. To give them more practice you can change the names, countries and item to be bought.

At the newsagents next to the bank.

			<u>:</u>	
Come on! Le	et's go!	lt	's in the north of E	ngland.
What's your name?		EM!	Karen. I'm	from Canado
Where is Leeds?			Where	are you from?
Where can I buy a postcard?	7	Fig.	l'm from	ı Leeds.



